



FIRENZE

ENVIRONMENTAL PRODUCT DECLARATION

according to: ISO 14025:2010, EN 50693:2019

Program Operator:	EPDItaly			
Publisher:	EPDItaly			
Declaration number:	EPD_AEC_009			
EPDItaly – Registration number:	EPDITALY0996			
Pubblication date:	28.05.2025			
Valid until:	28.05.2030			

Product name: FIRENZE EVO
Product family:
FIRENZE EVO
Model:
FIRENZE EVO 2AC4 XXX-X YYZZ.100-4M FIRENZE EVO 2AC4 XXX-X YYZZ.350-9M
Manufacturing plant:

AEC Illuminazione SRL Via A. Righi, n.4 Subbiano (AR) 52010 Via E. Fermi, n.93 Subbiano (AR) 52010



GENERAL INFORMATIONS

areen wich

EPD owner: AEC Illuminazione S.r.I. Headquarters: Via A. Righi, 4 – Z.I. Castelnuovo – 52010 – Subbiano, Arezzo (IT) **Production site:** Headquarters: Via A. Righi, 4 - Z.I. Castelnuovo - 52010 - Subbiano, Arezzo (IT) Pole Division: Via E. Fermi, 93 – Z.I. Castelnuovo – 52010 – Subbiano, Arezzo (IT) Contact for information on assistenzatecnica@aecilluminazione.it EPD: **Program Operator:** EPDItaly (<u>www.epditaly.it</u>) via Gaetano De Castillia nº 10 - 20124 Milano, Italia Scope of application: Outdoor lighting **Product reference** EN 60598-1, EN 60598-2-3, EN 62471, EN 55015, EN 61547, standards: EN 61000-3-2, EN 61000-3-3 CPC code: 465 "Electric filament or discharge lamps; arc lamps; lighting equipment; parts thereof". PCR: CORE PCR - EPDItaly007 - "Electronic and electrical products and systems" -REV. 3.1 - 12/11/2024. Sub PCR - EPDItaly020 - "Electronic and electrical products and systems public lighting equipment" - Rev.2 - 03/10/2024" **EPDItaly Regulation:** Regolamento EPDItaly 6.0 version of 30/10/2023, available at www.epditaly.it **Project report LCA:** M-LCA-004 LCA-Tool - Report LCA_AEC Illuminazione Statement independent Independent verification of the declaration and data performed according to ISO verification: 14025:2010. □ Internal ☑ External Third party verification performed by: ICMQ S.p.A., via Gaetano De Castillia nº 10 -20124 Milan, Italy. Accredited by Accredia. Statement comparability: Environmental Declarations published within the same product category, but from different programmes, may not be comparable. AEC Illuminazione S.r.l. releases EPDItaly from any non-compliance with Statement responsibility: environmental legislation. The holder of the declaration shall be responsible for the supporting information and evidence; EPDItaly accepts no responsibility for the information, data and results provided by the EPD Owner for the life cycle assessment. **Technical support:** Greenwich Srl Via Presolana 2/4 - 24030 - Medolago, Bergamo, Italia

> Contacts: info@greenwichsrl.it Web site: https://greenwichsrl.it

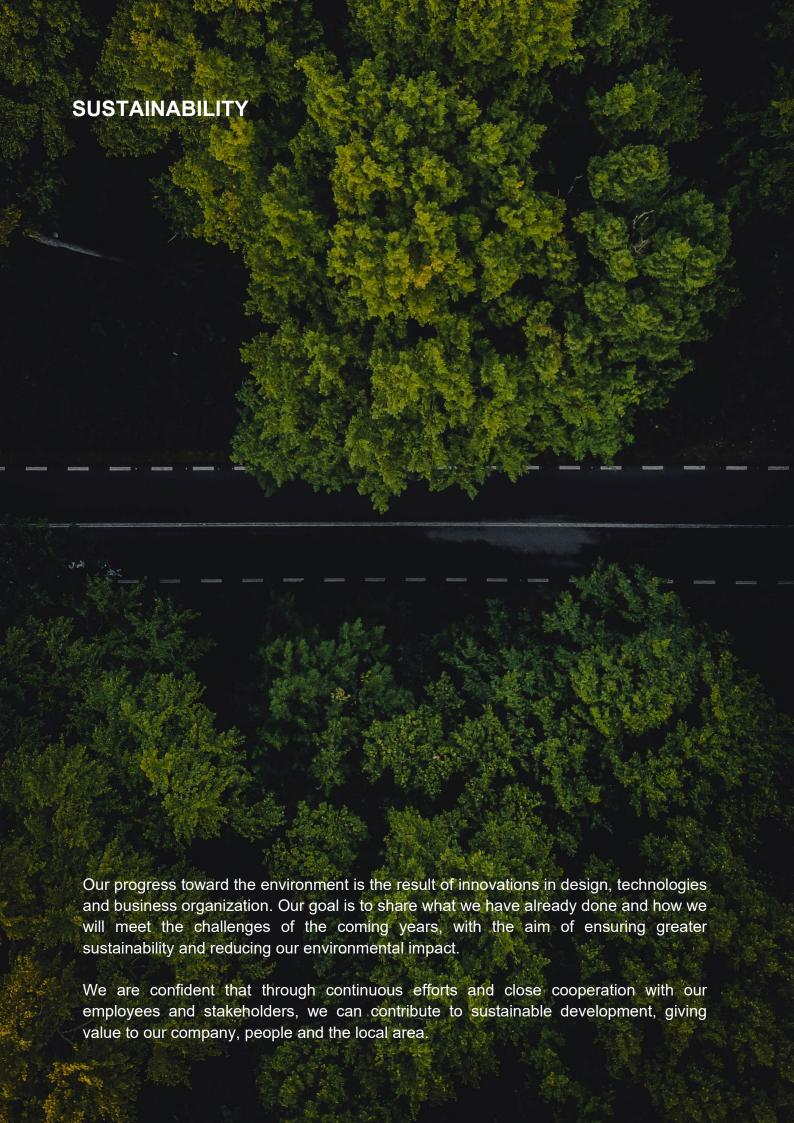
SUMMARY

THE COMPANY	3
SUSTAINABILITY	4
EPD SCOPE AND TYPE	5
LCA GENERAL INFORMATIONS	6
PRODUCT DESCRIPTION	7
MATERIC TABLES	8
DESCRIPTION OF THE PRODUCTION PROCESS	10
SCENARIOS	11
FIRENZE EVO RESULTS	12
SUMMARY TABLES	16
BYBLIOGRAPHY & REFERENCES	17

THE COMPANY



AEC Illuminazione is a luminaire manufacturer with an approach based on a combination of product quality and environmental responsibility. Today the company is an important example of Italian industrial excellence, known and appreciated all over the world. The company's awareness is such that its every effort is aimed at reducing its impacts towards the environment. This commitment translates into designing increasingly efficient and sustainable products, which therefore go to minimize energy consumption and resource use, promoting new technologies to protect the environment.



EPD SCOPE AND TYPE

This Environmental Product Declaration is of the 'from cradle to grave' type and analyses all phases of the product life cycle, from the extraction of raw materials to the decommissioning and disposal of the product once it has reached the end of its life. As dictated by the PCR itself, the UPSTREAM phases of procurement (A1) and transport of raw materials (A2), the CORE phase of internal production (A3), the DOWNSTREAM phases of distribution (A4 - A5), use (B1 - B7), end-of-life of the product (C1-C4) and the resource recovery phase (D) were considered for the evaluation.

P	Production	on Stage	Distril Sta	LISA STAND FIND-OT-IITA STAND			Resource									
	ream dule	Core Module					D	ownst	ream	Modu	le					recovery Stage
Raw material procurement	Raw material transport	Production	Transport	Installation	Use	Maintenance	Ripair	Replacement	Rehabilitation	Energy use	Water use	Disassembly	Transport	Recycling process	Disposal process	Reuse, recovery, recycling potential
A 1	A2	А3	A 4	A5	B1	B2	В3	B4	B5	В6	В7	C1	C2	C3	C4	D
X	X	X	X	X	X	X	X	X	X	X	X	X	X	X	X	X

Legend: X = included in the LCA, MND = the module is not included in the LCA and is not declared.

LCA GENERAL INFORMATIONS

EPD type	Product EPD
System boundaries	From Cradle to grave and benefits beyond product life cycle.
Declared unit	The declared unit taken into consideration is a single street luminaire belonging to the FIRENZE EVO series respectively, operating during a reference life of 40,000 operating hours in accordance with Sub PCR 020 "Electronic and electrical product and systems - Home appliances".
Temporal validity	The reference period is the calendar year 2024.
Geographical validity	The performances have been calculated with reference to the main plant of AEO Illuminazione S.r.I. in via A. Righi, n.4 Subbiano, Arezzo - 52010 (IT) and the Poli Division branch in Via E. Fermi, 93 - Z.I. Castelnuovo - 52010 - Subbiano, Arezzo (IT) The reference market is the global one.
Database used	Ecoinvent 3.9.1
LCA software	SimaPro 9.5.0.1
LCA Tool	M-LCA-018-Tool AEC_00, 16/12/24
Exclusion criteria	 They were excluded from the following study: employee travel. the packaging of the auxiliary material. replacement parts for machinery used during routine and extraordinar maintenance.
Data quality	All data related to the company's CORE activities and therefore falling under A3, were derived directly from the company's databases and are therefore site-specific. The UPSTREAM data, linked to phases A1 and A2 (for which the standard envisage the use of generic data), the data relating to weight, quantity, raw materials, and waste are derived from the company's databases or from reprocessing supplied directly and summarised in a 'Data Collection Checklist' and are therefore to be understood as site-specific.
Generic data	 Criteria were applied throughout the analysis: geographical equivalence, considering similar Italian or at most European systems. technological equivalence, considering comparable technological system through literature research. equivalence with respect to system boundaries, considering systems that take similar inputs, outputs and stages. Site-specific data refer to the year 2024, while for generic data, information between 2010 and 2020 was considered.
Cut-off rules	As stipulated in EN 15804:2012 + A2:2019, the cut-off criterion must be a maximum of: 1% on the use of primary energy from renewable and non-renewable sources, an 1% of the total mass of each process unit. 5% on the total flows for each unit (both in terms of energy and mass). The following inputs were cut-off in this study:

Data validation

The check of the validity and correctness of the specific data used for the CORE phases (phases A2 and A3) supplied by AEC Illuminazione S.r.l. was carried out through the punctual verification of the mass balances and the plant authorisation documentation, as well as the critical consultation of other EPD studies produced in compliance with the reference PCR.

Galvanising treatment carried out on hardware, small parts and bolts.

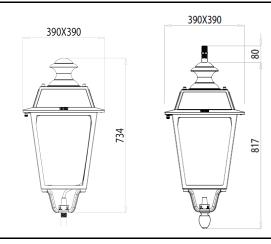
About the generic data used for the UPSTRESAM (A1) and DOWNSTREAM (C1, C2, C3, C4) phases, on the other hand, reference was made to the validation models required in Annex E of standard EN 15804:2012 + A2:2019.

PRODUCT DESCRIPTION

CHARACTERISTICS

FIRENZE EVO series

DIMENSIONS



PRODUCT DESCRIPTION

The luminaires in the FIRENZE EVO series consist of:

Aluminium body, LED modules, driver LED, supply cables, connectors, SPD (optional), screws and everything else needed for correct connection and installation.

ELECTRICAL AND MECHANICAL CHARACTERISTICS

 Luminaire:
 Power:
 Weight:

 FIRENZE EVO 2AC4 XXX-X YYZZ.100-4M
 10.8 W
 6.3 kg

 FIRENZE EVO 2AC4 XXX-X YYZZ.350-9M
 75.6 W
 6.9 kg

Rated voltage: 220÷240V. Rated frequency: 50/60Hz.

100 ÷ 450: LED current range (mA).

LED MODULE

4M ÷ 9M: number of LED modules.

AVAILABLE OPTICS (XXX-X)

SL05 Asymmetrical optics for street, urban and green area lighting. SL07 Asymmetrical optics for street, urban and green area lighting.

SLE-M Asymmetrical optics for suburban street lighting.

SLE-S Asymmetrical optics for suburban

street lighting.

Asymmetrical optics for street,

SLU-S urban and cycle/pedestrian lighting.

SLS Symmetrical optics for street, urban

and green area lighting.

N.B. other optics available on request.

COLOUR TEMPERATURE

CRI (YY): 70 = CRI70 , 80 = CRI80, 90 = CRI90

CCT (**ZZ**): 18 = 1800K, 22 = 2200K, 27 = 2700K, 30 = 3000K, 40 = 4000K, 57 = 5700K

INSULATIONS CLASS

CONTROL SYSTEM

F DA DAC FLC TALL ZHAGA

CERTIFICAZIONS



MATERIC TABLES

FIRENZE EVO 2AC4 XXX-X YYZZ.100-4M

Components	Materials (input)	% Weight
LED driver	WEEE compliant electronic device	2,3%
LED	WEEE compliant electronic device	< 0,1%
PCB	Aluminium - Ceramic - Copper	1,0%
Optical modules	PMMA	0,9%
Luminaire body	Die-Cast Aluminium	79,8%
Terminal block	PA - Nickel/Brass terminals	0,2%
Gasket	Polyurethane	1,0%
Plastic fixing/support accessories	PA	1,0%
Steel fixing/support accessories	Stainless steel/Galvanised steel	3,4%
Internal wiring	Copper - FEP	0,1%
Screws	Stainless steel/Galvanised steel	1,8%
Compensation valve	PBT	< 0,1%
Optical screen	Tempered glass	8,4%

FIRENZE EVO 2AC4 XXX-X YYZZ.350-9M

Components	Materials (input)	% Weight
LED driver	WEEE compliant electronic device	7,5%
LED	WEEE compliant electronic device	< 0,1%
PCB	Aluminium - Ceramic - Copper	1,7%
Optical modules	PMMA	1,8%
SPD	Dispositivo elettronico RAEE	0,5%
Luminaire body	Die-Cast Aluminium	72,7%
Telecontrol device	WEEE compliant electronic device	0,9%
Terminal block	PA - Nickel/Brass terminals	0,2%
Gasket	Polyurethane	0,9%
Plastic fixing/support accessories	PA	1,1%
Steel fixing/support accessories	Stainless steel/Galvanised steel	3,1%
Internal wiring	Copper - FEP	0,2%
Screws	Stainless steel/Galvanised steel	1,7%
Compensation valve	PBT	< 0,1%
Optical screen	Tempered glass	7,6%

N.B. The components indicated in the material balance table and their weight percentages may be subject to change if configurations other than those indicated are considered.

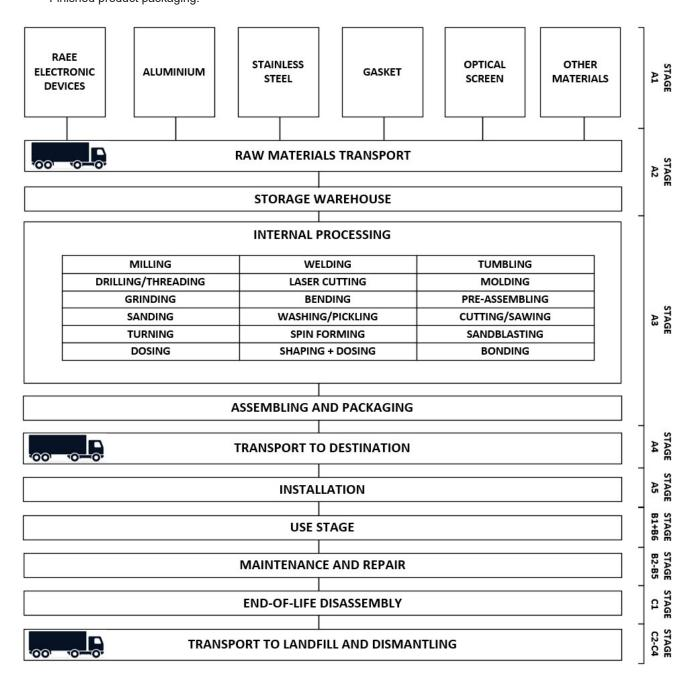
DESCRIPTION OF THE PRODUCTION PROCESS

The reality of AEC Illuminazione S.r.l. is highly technological thanks to the investments made in recent years in brand new machinery, collaborative robots, automated plants, and digital data transmission technologies, guaranteeing greater production efficiency and industrial competitiveness.

The design and production processes take place within the company headquarters and begin with the receipt of raw materials (metals) and semi-finished products (electrical and electronic components, glass, and crystal), which undergo quality control before being stored in the automated warehouse.

The production of an appliance is made up of various internal and external phases at subcontractors, in particular, the internal phases include:

- Production processes of cast iron components.
- Production processes of steel and aluminium components.
- Pre-assembly of components and assembly of the finished product.
- Testing: safety and functionality tests of the luminaire.
- Finished product packaging.



SCENARIOS

MODULES	SCENARIOS USED
Production Stage	A2.Transport of raw materials. For the component transport phase, the distances and relative quantities transported from the production site to the AEC Illuminazione S.r.l. factory were considered. For the calculation o distances by road, the distance between the company headquarters and the address of the various suppliers was used. For air and sea routes, the Ecotransit website (https://www.ecotransit.org/en/) was used instead.
Distribution Stage	A4.Transport. For the distribution phase, a distance of 832 km by road and 1271 km by ship was considered based on a weighted average of the countries of installation during the reference year.
Installation Stage	A5.Installation process. For the installation of the luminaires, the use of a diesel lifting platform was considered for a time of 20 min, considering both the movement of the vehicle and the actual installation time of the luminaire For fixing the luminaire to the pole, on the other hand, the use of an electric screwdriver was considered. During the installation phase, the disposal of the final packaging materials is considered by identifying a disposal scenario in European and non-European territory, based on the weighted average of the devices sold by AEC during the reference year.
Use Stage	B1.Use. This phase has already been accounted for in B6.
-	B2.Maintenance. No ordinary maintenance of the product by the company was considered during its useful life.
	B3.Repair. Routine repairs of the product during its useful life are no considered. The operations relating to the LED power supply were accounted for in phase B4.
	B4.Replacement. It's planned to replace LED driver at a rate of 4% based on the respective failure rates defined in the data sheets.
	B5.Rehabilitation. Rehabilitation operations of the product or its components by the company during its useful life are not considered.
	B6.Energy used. During the use phase the devices are powered by low voltage electricity. As indicated in the reference PCR 020 Sub-category, a Reference Life Service (RLS) of 40,000h and the nominal power of the appliance are considered. The energy mix considered for the consumption analysis is a weighted average of the countries of installation for the reference year, with an effective value equal to 0.432 kgCO₂/kWh. The input data used comes from the Ecoinvent 3.9.1 database.
	B7.Water used. No water consumption is expected from the product during its lifetime.
End-of-life Stage	C1.Disassembly. For the disassembly phase, the same impacts were considered as for the installation phase (operation of the diesel lifting platform and electric screwdriver).
	C2.Transport. For the transport phase of the equipment to specialised treatment plants, reference was made to a precautionary default average distance of 100 km.
	C3.Recycling Processes. For all information related to the treatmen process of end-of-life appliances, reference has been made to Table G.4 ir Annex G of EN 50693:2019.
	C4.Disposal processes. For disposal processes, as for the previous paragraph, reference has been made to the same Annex G of EN 50693:2019.
Resource recovery Stage	D. Re-use, recovery, recycling potential. They were considered the C3 phase waste flows sent for recycling as recovered materials matter.

FIRENZE EVO RESULTS

The following tables summarize the total environmental impacts calculated through AEC Illuminazione proprietary LCA-Tool for the FIRENZE EVO luminaire.

Size: FIRENZE EVO 2AC4 XXX-X YYZZ.100-4M

Main Environmental Impact Indicators - Results per declared unit

Indicator	Unit of measure	Manufactu	ring Stage	Distribution Stage	Installation Stage	Use Stage	End-of-life Stage	Resource recovery stage
		A1-A2	A3	A4	A5	B1-B7	C1-C4	D
GWP-Fossil	kg CO2 eq.	4,05E+01	2,73E+00	1,52E+00	1,50E+00	1,78E+02	2,14E+00	-2,60E+00
GWP-Biogenic	kg CO2 eq.	7,99E-01	-1,85E+00	1,26E-03	2,47E-01	8,66E+00	7,33E-02	-8,56E-03
GWP-Land use	kg CO2 eq.	6,27E-02	2,94E-02	7,78E-04	2,76E-04	2,61E-01	4,74E-04	-5,57E-02
GWP Total	kg CO2 eq.	4,14E+01	9,11E-01	1,53E+00	1,75E+00	1,87E+02	2,21E+00	-2,67E+00
ODP	kg CFC 11 eq.	1,01E-06	6,43E-08	3,26E-08	2,37E-08	3,41E-06	2,74E-08	-7,61E-08
AP	mol H+ eq.	3,08E-01	1,15E-02	9,31E-03	7,19E-03	9,60E-01	8,48E-03	-2,34E-02
EP-Freshwater	kg P eq.	1,80E-02	1,12E-03	1,03E-04	6,46E-05	8,62E-02	1,31E-04	-1,85E-03
EP-Marine	kg N eq.	4,20E-02	5,67E-03	3,09E-03	3,13E-03	1,43E-01	3,87E-03	-2,79E-03
EP-Terrestrial	mol N eq.	4,53E-01	3,54E-02	3,34E-02	3,31E-02	1,46E+00	3,70E-02	-2,80E-02
POCP	kg NMVOC eq.	1,60E-01	3,57E-02	1,11E-02	1,09E-02	5,39E-01	1,21E-02	-1,11E-02
ADPE ⁽²⁾	kg Sb eq.	2,92E-03	1,29E-05	4,66E-06	1,28E-06	1,90E-03	2,92E-06	-5,87E-05
ADPF ⁽²⁾	MJ	5,07E+02	3,47E+01	2,15E+01	1,97E+01	2,98E+03	2,24E+01	-3,84E+01
WDP ⁽²⁾	m³	1,92E+01	1,12E+00	8,51E-02	6,17E-02	6,73E+01	1,42E-01	-1,46E-02

ACRONYMES

GWP-Fossil = One Hundred Year Global Warming Potential - Fossil. **GWP-Biogenic** = One Hundred Year Global Warming Potential - Biogenic. **GWP-Land use** = One Hundred Year global warming potential - Land use and land-use change. **ODP** = Ozone Depletion Potential in the stratosphere. **AP** = Acidification Potential of Soil and Water. **EP-Freshwater** = Eutrophication potential, for freshwater. **EP-Marine** = Eutrophication potential, for salt water. **EP-Terrestrial** = Terrestrial eutrophication potential. **POCP** = Photochemical Ozone Formation. **ADPE** = Abiotic Non-Fossil Resource Depletion Potential. **ADP-Fossil** = Depletion potential of abiotic fossil resources. **WDP** = Water Deprivation Potential (user), deprivation-weighted water consumption.

Disclaimer (1) = This impact category mainly concerns the possible impact of low-dose ionising radiation on humans from the nuclear fuel cycle. It does not consider effects due to possible nuclear accidents, occupational exposure, or underground radioactive waste disposal facilities. **Disclaimer (2) =** The results of this environmental impact indicator should be used with caution, as uncertainties about the results are high or experience with the indicator is limited.

Additional Environmental Impact Indicators - Results per declared unit

Indicator	Unit of measure	Manufactu	ring Stage	Distribution Stage	Installation Stage	Use Stage	End-of-life Stage	Resource recovery stage
		A1-A2	A3	A4	A5	B1-B7	C1-C4	D
PM	disease inc.	2,49E-06	1,72E-07	7,41E-02	1,66E-07	1,66E-02	6,12E-02	-1,68E-01
IRP ⁽¹⁾	kBq U235 eq.	3,00E+00	2,25E-01	2,76E-02	1,36E-02	4,31E+01	3,34E-02	-6,22E-01
ETP-FW ⁽²⁾	CTUe	4,97E+02	2,26E+02	1,06E+01	1,00E+01	5,63E+02	4,02E+01	-1,20E+01
HTP-NC ⁽²⁾	CTUh	1,40E-06	1,33E-07	9,85E-01	1,02E+00	9,81E-03	4,57E+00	-7,45E-01
HTP-C ⁽²⁾	CTUh	8,24E-08	7,66E-05	6,94E-10	1,70E-09	7,15E-08	1,77E-09	-6,40E-09
SQP ⁽²⁾	Pt	2,17E+02	1,99E+02	1,21E+01	2,69E+00	6,79E+02	8,77E+00	-3,86E+00

PM = Particulate Matter Emissions - Potential incidence of disease due to PM emissions. IRP = Ionising radiation, human health - Potential efficiency of human exposure to U235. ETP-FW = Ecotoxicity (freshwater) - Potential comparative toxicity unit for ecosystems. HTP-NC = Human toxicity, non-carcinogenic effects - Potential comparative toxicity unit for humans. HTP-C = Human toxicity, cancer - Potential comparative toxicity unit for CTUh. SQP = Land use related impacts / Soil quality - Potential soil quality index.

ACRONYMES

Disclaimer (1) = This impact category mainly concerns the possible impact of low-dose ionising radiation on humans from the nuclear fuel cycle. It does not consider effects due to possible nuclear accidents, occupational exposure, or underground radioactive waste disposal facilities. **Disclaimer (2) =** The results of this environmental impact indicator should be used with caution, as uncertainties about the results are high or experience with the indicator is limited.

Resource use - Results per declared unit

Indicator	Unit of measure	Manufactu	ring Stage	Distribution Stage	Installation Stage	Use Stage	End-of-life Stage	Resource recovery stage
		A1-A2	A3	A4	A5	B1-B7	C1-C4	D
PERE	MJ	9,39E+01	3,57E+00	3,22E-01	1,93E-01	7,97E+02	4,39E-01	-1,48E+01
PERM	MJ	8,92E-01	3,53E+01	0,00E+00	0,00E+00	0,00E+00	0,00E+00	0,00E+00
PERT	MJ	9,48E+01	3,88E+01	3,22E-01	1,93E-01	7,97E+02	4,39E-01	-1,48E+01
PENRE	MJ	4,96E+02	-2,00E-01	2,15E+01	1,97E+01	2,98E+03	2,24E+01	-3,84E+01
PENRM	MJ	1,06E+01	3,73E+00	0,00E+00	0,00E+00	0,00E+00	0,00E+00	0,00E+00
PENRT	MJ	5,07E+02	3,53E+00	2,15E+01	1,97E+01	2,98E+03	2,24E+01	-3,84E+01
SM	kg	4,58E+00	0,00E+00	0,00E+00	0,00E+00	0,00E+00	0,00E+00	0,00E+00
RSF	MJ	0,00E+00	0,00E+00	0,00E+00	0,00E+00	0,00E+00	0,00E+00	0,00E+00
NRSF	MJ	0,00E+00	0,00E+00	0,00E+00	0,00E+00	0,00E+00	0,00E+00	0,00E+00
FW	m³	5,98E-01	3,33E-02	2,98E-03	2,13E-03	2,94E+00	4,70E-03	-9,80E-02

ACRONYMES

PERE = Use of renewable primary energy resources excluding primary renewable energy resources used as feedstocks.

PERM = Use of renewable primary energy resources used as feedstocks. PERT = Use of renewable primary energy resources.

PENRE = Use of non-renewable primary energy resources excluding non-renewable primary energy resources used as feedstocks.

PENRM = Use of non-renewable primary energy resources as feedstocks. PENRT = Use of non-renewable primary energy resources. SM = Use of secondary materials. RSF = Use of renewable secondary fuels.NRSF = Use of non-renewable secondary fuels.NRSF = Use of fresh water.

Waste generated - Results per declared unit

Indicator	Unit of measure	Manufactu	ring Stage	Distribution Stage	Installation Stage	Use Stage	End-of-life Stage	Resource recovery stage
		A1-A2 A3 A4	A1-A2 A3	A5	B1-B7	C1-C4	D	
HWD	kg	3,89E-02	1,32E-04	1,35E-04	1,31E-04	9,19E-03	1,41E-04	2,46E-03
NHWD	kg	6,34E+00	5,94E-01	9,85E-01	1,02E+00	1,38E+01	4,57E+00	0,00E+00
RWD	kg	7,59E-04	5,72E-05	6,69E-06	3,24E-06	1,11E-02	8,19E-06	-1,65E-04

ACRONYMES | HWD = Hazardous Waste Disposed. NHWD = Non-Hazardous Waste Disposed. RWD = Radioactive Waste Disposed.

Outflows - Results per declared unit

Indicator	Unit of measure	Manufacturing Stage		Distribution Stage	Installation Stage	Use Stage	End-of-life Stage	Resource recovery stage
		A1-A2	A3	A4	A5	B1-B7	C1-C4	D
CRU	kg	0,00E+00	0,00E+00	0,00E+00	0,00E+00	0,00E+00	0,00E+00	0,00E+00
MFR	kg	0,00E+00	9,16E-01	0,00E+00	1,68E+00	0,00E+00	4,13E+00	8,17E-01
MER	kg	0,00E+00	0,00E+00	0,00E+00	0,00E+00	0,00E+00	1,76E-01	0,00E+00
EEE	MJ	0,00E+00	0,00E+00	0,00E+00	0,00E+00	0,00E+00	0,00E+00	0,00E+00
EET	MJ	0,00E+00	0,00E+00	0,00E+00	0,00E+00	0,00E+00	0,00E+00	0,00E+00

ACRONYMES

CRU = Components for Reuse. MFR = Materials for Recycling. MER = Materials for Energy Recovery. EEE = Exported Electrical Energy. EET = Exported Thermal Energy.

Size: FIRENZE EVO 2AC4 XXX-X YYZZ.350-9M

Main Environmental Impact Indicators - Results per declared unit

Indicator	Unit of measure	Manufacturing Stage		Distribution Stage	Installation Stage	Use Stage	End-of-life Stage	Resource recovery stage
		A1-A2	A3	A4	A5	B1-B7	C1-C4	-2,80E+00 -9,21E-03 -6,03E-02 -2,87E+00 -8,18E-08 -2,67E-02 -2,13E-03 -3,05E-03 -3,09E-02 -1,22E-02 -8,37E-05
GWP-Fossil	kg CO2 eq.	4,44E+01	2,81E+00	1,63E+00	1,50E+00	1,24E+03	2,84E+00	-2,80E+00
GWP-Biogenic	kg CO2 eq.	7,97E-01	-1,85E+00	1,34E-03	2,47E-01	6,06E+01	7,40E-02	-9,21E-03
GWP-Land use	kg CO2 eq.	7,58E-02	2,94E-02	8,32E-04	2,76E-04	1,83E+00	4,91E-04	-6,03E-02
GWP Total	kg CO2 eq.	4,53E+01	9,86E-01	1,63E+00	1,75E+00	1,31E+03	2,91E+00	-2,87E+00
ODP	kg CFC 11 eq.	3,61E-06	6,47E-08	3,48E-08	2,37E-08	2,39E-05	2,85E-08	-8,18E-08
AP	mol H+ eq.	3,62E-01	1,16E-02	9,95E-03	7,19E-03	6,71E+00	8,72E-03	-2,67E-02
EP-Freshwater	kg P eq.	2,06E-02	1,13E-03	1,10E-04	6,46E-05	6,02E-01	1,35E-04	-2,13E-03
EP-Marine	kg N eq.	4,74E-02	5,69E-03	3,31E-03	3,13E-03	9,98E-01	4,56E-03	-3,05E-03
EP-Terrestrial	mol N eq.	5,14E-01	3,56E-02	3,57E-02	3,31E-02	1,02E+01	3,80E-02	-3,09E-02
POCP	kg NMVOC eq.	1,80E-01	3,82E-02	1,19E-02	1,09E-02	3,77E+00	1,24E-02	-1,22E-02
ADPE ⁽²⁾	kg Sb eq.	3,47E-03	1,34E-05	4,99E-06	1,28E-06	1,30E-02	3,01E-06	-8,37E-05
ADPF ⁽²⁾	MJ	5,66E+02	3,51E+01	2,30E+01	1,97E+01	2,09E+04	2,28E+01	-4,15E+01
WDP ⁽²⁾	m³	2,15E+01	1,12E+00	9,10E-02	6,17E-02	4,71E+02	1,80E-01	-3,22E-02

ACRONYMES

GWP-Fossil = One Hundred Year Global Warming Potential - Fossil. **GWP-Biogenic** = One Hundred Year Global Warming Potential - Biogenic. **GWP-Land use** = One Hundred Year global warming potential - Land use and land-use change. **ODP** = Ozone Depletion Potential in the stratosphere. **AP** = Acidification Potential of Soil and Water. **EP-Freshwater** = Eutrophication potential, for freshwater. **EP-Marine** = Eutrophication potential, for salt water. **EP-Terrestrial** = Terrestrial eutrophication potential. **POCP** = Photochemical Ozone Formation. **ADPE** = Abiotic Non-Fossil Resource Depletion Potential. **ADP-Fossil** = Depletion potential of abiotic fossil resources. **WDP** = Water Deprivation Potential (user), deprivation-weighted water consumption.

Disclaimer (1) = This impact category mainly concerns the possible impact of low-dose ionising radiation on humans from the nuclear fuel cycle. It does not consider effects due to possible nuclear accidents, occupational exposure, or underground radioactive waste disposal facilities. **Disclaimer (2) =** The results of this environmental impact indicator should be used with caution, as uncertainties about the results are high or experience with the indicator is limited.

Additional Environmental Impact Indicators - Results per declared unit

Indicator	Unit of measure	Manufacturing Stage		Distribution Stage	Installation Stage	Use Stage	End-of-life Stage	Resource recovery stage
		A1-A2	A3	A4	A5	B1-B7	C1-C4	D
PM	disease inc.	2,76E-06	1,74E-07	7,92E-02	1,66E-07	1,93E-02	6,41E-02	-1,84E-01
IRP ⁽¹⁾	kBq U235 eq.	3,27E+00	2,26E-01	2,95E-02	1,36E-02	3,02E+02	3,42E-02	-6,74E-01
ETP-FW ⁽²⁾	CTUe	5,40E+02	2,47E+02	1,14E+01	1,00E+01	3,92E+03	4,18E+01	-1,47E+01
HTP-NC ⁽²⁾	CTUh	1,83E-06	1,44E-07	1,05E+00	1,02E+00	1,92E-02	4,91E+00	-8,11E-01
HTP-C ⁽²⁾	CTUh	9,10E-08	8,41E-05	7,42E-10	1,70E-09	5,00E-07	1,84E-09	-7,25E-09
SQP ⁽²⁾	Pt	2,37E+02	1,99E+02	1,29E+01	2,69E+00	4,75E+03	9,12E+00	-4,57E+00

PM = Particulate Matter Emissions - Potential incidence of disease due to PM emissions. **IRP** = Ionising radiation, human health - Potential efficiency of human exposure to U235. **ETP-FW** = Ecotoxicity (freshwater) - Potential comparative toxicity unit for ecosystems. **HTP-NC** = Human toxicity, non-carcinogenic effects - Potential comparative toxicity unit for humans. **HTP-C** = Human toxicity, cancer - Potential comparative toxicity unit for CTUh. **SQP** = Land use related impacts / Soil quality - Potential soil quality index.

ACRONYMES

Disclaimer (1) = This impact category mainly concerns the possible impact of low-dose ionising radiation on humans from the nuclear fuel cycle. It does not consider effects due to possible nuclear accidents, occupational exposure, or underground radioactive waste disposal facilities. **Disclaimer (2) =** The results of this environmental impact indicator should be used with caution, as uncertainties about the results are high or experience with the indicator is limited.

Resource use - Results per declared unit

Indicator	Unit of measure	Manufacturing Stage		Distribution Stage	Installation Stage	Use Stage	End-of-life Stage	Resource recovery stage
		A1-A2	A3	A4	A5	B1-B7	C1-C4 4,51E-01 0,00E+00 4,51E-01 2,28E+01 0,00E+00 2,28E+01 0,00E+00 0,00E+00	D
PERE	MJ	1,02E+02	3,58E+00	3,44E-01	1,93E-01	5,58E+03	4,51E-01	-1,61E+01
PERM	MJ	9,80E-01	3,53E+01	0,00E+00	0,00E+00	0,00E+00	0,00E+00	0,00E+00
PERT	MJ	1,03E+02	3,88E+01	3,44E-01	1,93E-01	5,58E+03	4,51E-01	-1,61E+01
PENRE	MJ	5,48E+02	2,58E-02	2,30E+01	1,97E+01	2,09E+04	2,28E+01	-4,15E+01
PENRM	MJ	1,88E+01	3,85E+00	0,00E+00	0,00E+00	0,00E+00	0,00E+00	0,00E+00
PENRT	MJ	5,66E+02	3,87E+00	2,30E+01	1,97E+01	2,09E+04	2,28E+01	-4,15E+01
SM	kg	4,58E+00	0,00E+00	0,00E+00	0,00E+00	0,00E+00	0,00E+00	0,00E+00
RSF	MJ	0,00E+00	0,00E+00	0,00E+00	0,00E+00	0,00E+00	0,00E+00	0,00E+00
NRSF	MJ	0,00E+00	0,00E+00	0,00E+00	0,00E+00	0,00E+00	0,00E+00	0,00E+00
FW	m³	6,70E-01	3,34E-02	3,18E-03	2,13E-03	2,06E+01	5,87E-03	-1,06E-01

ACRONYMES

PERE = Use of renewable primary energy resources excluding primary renewable energy resources used as feedstocks.

PERM = Use of renewable primary energy resources used as feedstocks. PERT = Use of renewable primary energy resources.

PENRE = Use of non-renewable primary energy resources excluding non-renewable primary energy resources used as feedstocks.

PENRM = Use of non-renewable primary energy resources as feedstocks. PENRT = Use of non-renewable primary energy resources.

SM = Use of secondary materials. RSF = Use of renewable secondary fuels.NRSF = Use of non-renewable non-renewable number fuels.NRSF = Use of non-renewab

Waste generated - Results per declared unit

Indicator	Unit of measure	Manufacturing Stage		Distribution Stage	Installation Stage	Use Stage	End-of-life Stage	Resource recovery stage
		A1-A2	А3	A4	A5	B1-B7	C1-C4	D
HWD	kg	3,94E-02	1,33E-04	1,44E-04	1,31E-04	6,43E-02	1,43E-04	2,66E-03
NHWD	kg	6,96E+00	6,00E-01	1,05E+00	1,02E+00	9,65E+01	4,91E+00	0,00E+00
RWD	kg	8,28E-04	5,74E-05	7,15E-06	3,24E-06	7,75E-02	8,39E-06	-1,79E-04

ACRONYMES | HWD = Hazardous Waste Disposed. NHWD = Non-Hazardous Waste Disposed. RWD = Radioactive Waste Disposed.

Outflows - Results per declared unit

Indicator	Unit of measure	Manufacturing Stage		Distribution Stage	Installation Stage	Use Stage	End-of-life Stage	Resource recovery stage
		A1-A2	A3	A4	A5	B1-B7	C1-C4	D
CRU	kg	0,00E+00	0,00E+00	0,00E+00	0,00E+00	0,00E+00	0,00E+00	0,00E+00
MFR	kg	0,00E+00	1,01E+00	0,00E+00	1,68E+00	0,00E+00	4,17E+00	8,57E-01
MER	kg	0,00E+00	0,00E+00	0,00E+00	0,00E+00	0,00E+00	4,51E-01	0,00E+00
EEE	MJ	0,00E+00	0,00E+00	0,00E+00	0,00E+00	0,00E+00	0,00E+00	0,00E+00
EET	MJ	0,00E+00	0,00E+00	0,00E+00	0,00E+00	0,00E+00	0,00E+00	0,00E+00

ACRONYMES

CRU = Components for Reuse. **MFR** = Materials for Recycling. **MER** = Materials for Energy Recovery. **EEE** = Exported Electrical Energy. **EET** = Exported Thermal Energy.

SUMMARY TABLES

Total CO₂ equivalent production of the luminaire

Model	Size	GWP Total A1-A3 [kgCO2eq]	GWP Total A1-C4 [kgCO2eq]
FIRENZE EVO —	FIRENZE EVO 2AC4 XXX-X YYZZ.100-4M	4,23E+01	2,34E+02*
	FIRENZE EVO 2AC4 XXX-X YYZZ.350-9M	4,63E+01	1,36E+03*

^{*} Results for the GWP Total indicator refer to the functional units analysed and may be subject to change if configurations other than those indicated are considered.

BYBLIOGRAPHY & REFERENCES

- [1] UNI ISO 14040: 2021, Environmental Management Life Cycle Assessment Principles and Framework.
- [2] UNI ISO 14044: 2021, Environmental Management Life Cycle Assessment Requirements and Guidelines.
- [3] UNI EN ISO 14025:2010, Environmental labels and declarations Type III environmental declarations Principles and procedures (ISO 14025:2006).
- [4] UNI EN ISO 14021:2021, Environmental labels and declarations Self-declared environmental claims (Type II environmental labelling).
- [5] UNI EN 15804:2012 + A2:2019, Sustainability of construction Environmental Product Declarations Key development rules per product category.
- [6] EN 50693:2019 Product category rules for life cycle assessments of electronic and electrical products and systems.
- [7] EPDItaly Regulation rev. 6.0 published on 30/10/2023.
- [8] Core PCR 007 Electronic and electrical products and systems REV. 3.1 12/11/2024.
- [9] Sub-category PCR 020 "Electronic and electrical products and systems Home appliances REV2 2024/10/03.
- [10] AEC Illuminazione website (<u>www.aecilluminazione.it</u>).
- [11] M-LCA-004 LCA-Tool Report LCA_AEC Illuminazione.